

CA CS Amit Tated App – Windows Installation and User Guide



What is covered in this video

A detailed user guide of how to

Install CA CS Amit Tated app

Login or Register in CA CS Amit Tated app

Activate your serial key for Product Activation

Play your video lectures and Open PDF files in CA CS Amit Tated app


How to attend live class

How to appear for MCQ exam

FAQs

System Requirements


Systems on which CA CS Amit Tated app can be installed and used



Windows 11,10,8.1(Do not work on windows 8)

Processor – Dual core 2.0 GHz and above

RAM – 2 GB and Above



Download Link of CA CS Amit Tated app

\leftrightarrow \rightarrow C \cong atacademy.co.	in/download-app			G 🖻 🖈 🔲 🖪
M Gmail 🛛 YouTube				
CA.Amit A.C. acader When concepts are clear 'CA. Heat	mv		CONTACT US Downed App	Q a Shopping Cart(0) ♥ ₹0.00 incl tax
	DUM	NLOAD APP		
	DOWN			
г				
	Download For Windows	Download Andro	oid App 🌐	
-	System	requirement		
_	Software/Hardware	Windows/Androi	id	
	Processor:	2.67 GHz (dual core) or 3.5 Ghz	(Single Core Processor)	
	RAM:	2GB or mo	re	
	Operating System(For Desktop/laptop):	Windows 8.1/2	10/11	
	Operating System(Mobile):	Android 5.0 And	Above	Online
	Software (.Net Framework)	Microsoft .NET Fram	ework 4.6.2	Online

Install CA CS Amit Tated APP for windows

app from link given below:

https://www.atacademy.co.in/download-app

Click on Download For Windows.

This link is also provided in video description.

https://install.appcenter.ms/orgs/clientapps/apps/atacademywin/distribution_groups/public

Download Link of CA CS Amit Tated app

Smail 🔇 YouTube	/orgs/clientapps/apps/atacademy-win/distribution_groups/public		🖻 🖈 🔲 Ŗ
App Center	A ATACADEMY-WIN for Windows by ClientApps		Sign h
	Latest release	:	
	Version 2023.05.17.13 May 19, 2023 at 18:43 77.95 MB new app release	DOWNLOAD	


Click on **Download**

Unzip the downloaded file Or Extract

🖬 🛃 📙 🖛	Extract	New Volume (F:)					- 0	×
File Home Share	View Compressed Folder Tools	5						~ 🧉
Navigation Details pane	Extra large icons Large icons Small icons List Image: Small icons Content	Image: Second secon		Item check boxes File name extensions Hidden items	Options			
Panes	Layout		Current view	Show/hide				
\leftarrow \rightarrow \checkmark \uparrow \blacksquare > Thi	s PC \rightarrow New Volume (F:) \rightarrow					ע ט Search	h New Volume (F:)	م ر
👆 Downloads 🖈 ^	Name	Date modified	Type Siz	re				
管 Documents 🖈	ATACADEMY-x86x64-v2023.05.09	9.17-setu 16-05-2023 17:00	Application	80,274 KB				
📰 Pictures 🛛 🖈	RioPlay2021-x86x64-v2023.05.01	10 · · · · · · · · · · · · · · · · · · ·		78,438 KB				
Amit tated userg		Open						
Myeduneeds use		Open in new window						
PPT userguide ai		Share with Skype						
📙 Telegram Deskto		Extract All						
 OneDrive 		Pin c trit						
OneDrive - Persor		Sca osoft Defender	<u> </u>					
This PC		🖻 Share						
3D Objects		Open with Restore previous versions						
Desktop		· · · · · · · · · · · · · · · · · · ·						
Documents		Send to	<u> </u>					
Downloads Music		Cut						
Pictures		Сору						
Videos		Create shortcut						
Local Disk (C:)		Delete						
Work (D:)		Rename						
New Volume (E:)		Properties						
New Volume (E:)	L							
2 items 1 item selected 7	76.5 MB						1	:::
							I	

- Unzip the downloaded file
- You can use any software to unzip file or extract
- This image is indicative

Install the Application



Open the CA CS Amit Tated Application



- Open CA CS Amit Tated Application by double
 click on desktop icon
- You can also start from programs by searching

CA CS Amit Tated app.

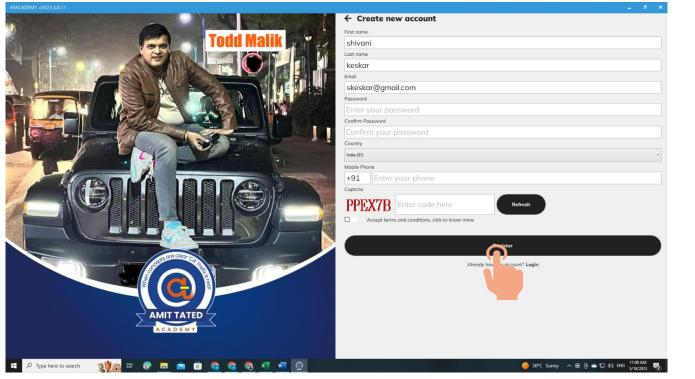


How to Register Or Login?



- If you are a new user, then click on **Register** button.
- If you are an existing user, do login with mobile number and Otp or username(Email Address) and password.
- Remember your Website Login & App Login is Same.

How to Register in CA CS Amit Tated app



- Fill the simple details Name, Email address, confirm email address select country mobile number.
- Enter the valid captcha.
- Please click on check box for agree the terms and conditions.
- Click on **Register.**
- This is one time process

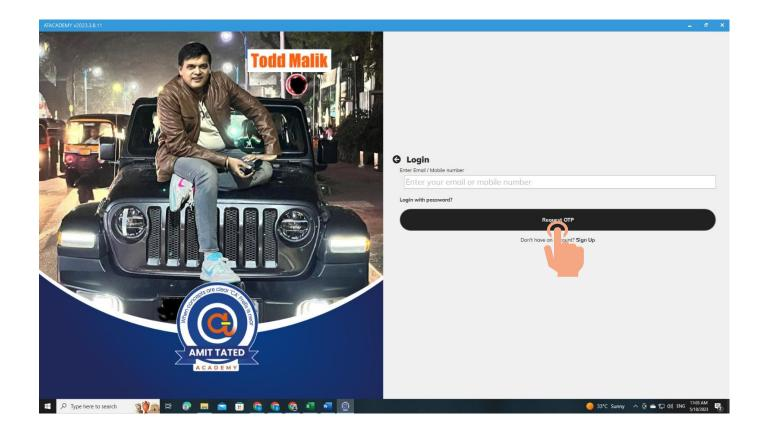
ACCOUNT VERIFICATION

OTP MESSAGE

父 北 Juli 4G Volte	Im.
e.	•
1MS	
fication Code	
	>
	fication Code

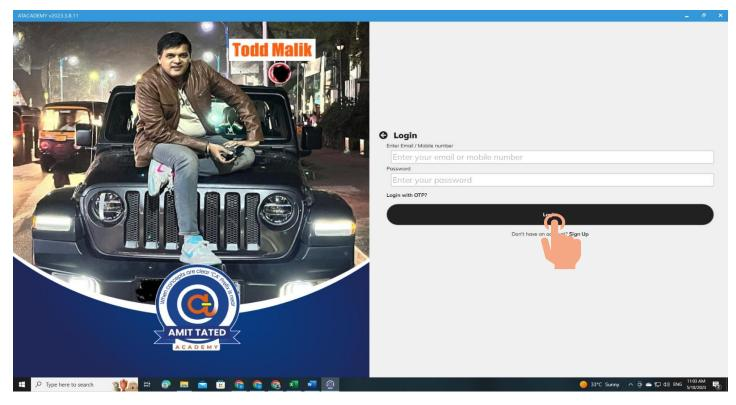
- You will get the account activation code or otp mobile(**SMS**).
- You can use code to verify your account.

How to login in CA CS Amit Tated app



- You have two options for login:
- Insert mobile number you will get otp
- Insert otp you can login

How to login in CA CS Amit Tated app




- Click on login with
 password
 - Insert register mail I'd or mobile number and after that the password which you have set while registration put over there

SERIAL KEY REGISTRATION OR ACTIVATION



SERIAL KEY ACTIVATION

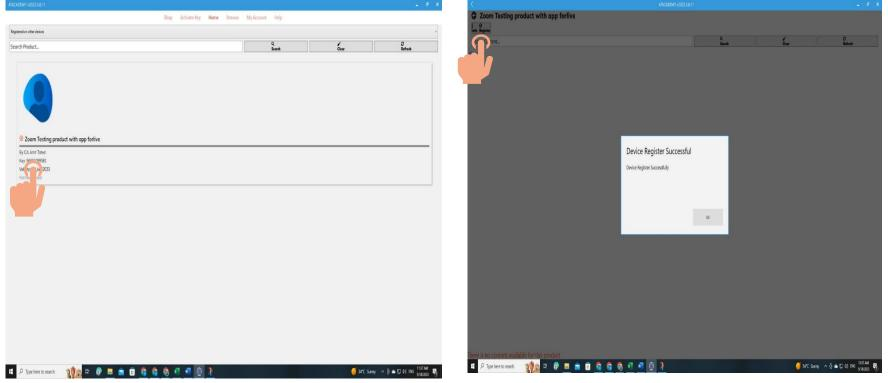
If you purchase via website(atacademy.in) then how to register your serial key(Product)?



After login, click on home page you will see your subject or course name.

SERIAL KEY REGISTRATION

• If you purchase via website then how to register your serial key(Product)?



- In home page you will get option
 Subject name click on that
- Click on register option you will see device register successful.

SERIAL KEY ACTIVATION

If you purchase external mode then how to activate your serial key(Product)?

ATACADEMY v2023.3.8.11								-	Ð	×
	Shop	Activate Key	Home	Browse	My Account	Help				
Activate your serial key										
57038316622										
			Â	sivate						

- Enter your 11 Digit numeric code (Serial key/ Activation code).
- Always start from the digit '5'.
- After enter serial key click on Activate button.
- Internet connection mandatory for this process.

SERIAL KEY ACTIVATION

Serial key activated successful

ATACADEMY v2023.3.8.11	Ø	- ×
	Shop Activate Key Home Browse My Account Help	
Activate your serial key		
54527823685		
	Serial key Activate successfully Activation Success For 1d 67877	
	<u> </u>	

- On successful activation you will receive pop message with activation ID.
- Your serial key activated now.
- Click on **ok** button.

Subscriptions

List of product subscriptions

ADEMY v2023.3.8.11							-	ð	×
	Shop	Activate Key	Home	Browse	My Account	Help			
stered and unregistered subscriptions									×
stered and unregistered subs rip ns								_	
stered on other devices									
• Zoom Testing product with a	pp forlive								
By CA Amit Tated									
Key: 57038316622									
Validity: 16-Jun-2023									

- After successful activation you get list of all products you have subscribed.
- 1. Registered on another device
- 2. Registered on current device tab.
- 3. Expired Subscriptions.
- When product is register on this then it's shown on **Registered on current device** tab.

Subscriptions

List of product subscriptions (Registered on different device tab)

erel and unregistred value/griefins erel and unregistred value/griefins a value/griefing © Zoom Testing product with app forlive By CA Amit Toted Key Selfs(1999541 Valuery 2023	IDEMY v2023.3.8.11					- 8 ×
ent other many of the formation of the f		Shop	Activate Key Home	e Browse My Account	Help	
• Oran Testing product with opp foritive By CA Area Testing Kay Good Databased National Line Line Line Line Line Line Line Line	tered and unregistered subscriptions					v
O concentence By CA mar Thirde Kry Gebet Direal Kry Gebet Direal Kry Ho-Jyn-2023 Registered	tered and unregistered subscriptions tered on other dor to ed subscription					
By CA Amit Toted Key: 6661099561 Vuidey: 16-June 2023 Registered						
Key S661099861 Voidhy: 16-jun-2023 Registered						 _
	Key, 56661099581 Validity, 16-Jun-2023 Registered					
	오 Type here to search 2007년 프 💿 🚍 🖻					11:38 AM


Any product which is not register on this device or it is deregister form other device then it is visible on **Register on other device subscription.**



List of product subscriptions(Expired product tab)

ATACADEMY v2023.3.8.11						- @ ×
	Shop Activate Key	Home Browse	My Account	Help		
Registered and unregistered subscriptions						~
Registered and unregistered subscriptions						
Registered on other devices Expired sub-mps os						
O Zoom Testing product with app forlive						
By CA Amit Tated						
Key: 56661099581 Validity: 16-Jun-2023						
Registered						
🖷 🖓 Type here to search 🛛 🧕 🛱 🚱 🧮 💼 💼 🚳 🚱	<u>8 × « 0</u>	2			🥌 34°C Sunny 🔷 📴 🛥 🗊 d% E	NG 5/18/2023

 When product expiry date is over then it's shown in
 Expired subscriptions tab.



You can play content by 4 ways

- **Content received in USB/Pen Drive**
- Content Downloaded via Google Drive or any other drive
- In app download (If Provided by publisher)
- **VOD (If provided by publisher)**

How to play content received in USB/Pen Drive/Google drive lecture?

ch Product Clear Refresh Clear Refresh Clear Refresh Search Clear Refresh Search Clear Refresh		Shop	Activate Key	Home	Browse	My Account	Help			
© Zoon esting product with app forlive By C/	tered and unregistered subscriptions									
• Zoon Pisting product with app forlive By C4 rd	rch Product					Q Search		ø Clear	2 Refresh	
Key: 1 22 Validity in-2023										

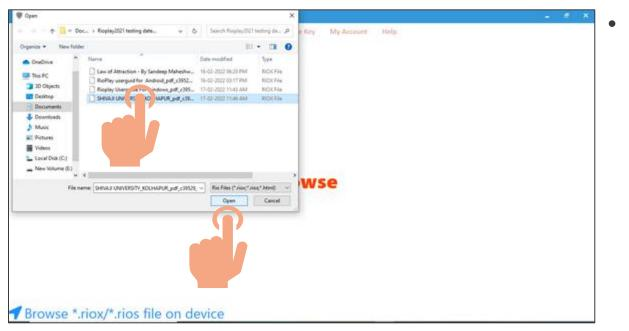
On home page, click on products, in which you will get list of content.

How to play content received in USB/Pen Drive/Google drive lecture?



T Browse *.riox/*.rios file on device

How to play content received in USB/Pen Drive/Google drive lecture?



After click on browse button and select the path of **Pen Drive** and **downloaded lecture from the google drive** select **.riox** and **.rios** file and click on **open** button.

How to play content received in USB/Pen Drive/Google drive lecture?

ADEMY v2023.3.8.11								- 8
	Shop	Activate Key	Home	Browse	My Account	Help		
stered and unregistered subscriptions								
arch Product					Q Search		ø Clear	C Refresh
	with app forlive							
• Zoon Pesting product v								
• Zoon Pesting product v By Led Key 6622								
By ted								

• On home page, click on **products**, in which you will get list of content.


How to play content received in USB/Pen Drive/Google drive lecture?

\langle	ATACADEMY v2023.	3.8.11		- 0
G Zoom Testing product with app forlive				
info Clive Meeting				
Secs Content		Q Search	ø ^r Clear	C Refresh
ere is no content available for this product				

- Content can be downloaded from google drive link or it may be in pen drive.
- You can play same content from the content list also.
- Click on Browse button.
- The content must be in **.riox** or **.rios** file extension.

here is no content available for this product

How to play content received in USB/Pen Drive/Google drive lecture?



After click on browse button and select the path of **Pen Drive** and **downloaded lecture from the google drive** select **.riox** and **.rios** file and click on **open** button.

How to play in app download lecture?

ed and unregistered subscriptions	Shop	Activate Key	Home	Browse	My Account	Help		
h Product								
					Q Search		ø∕ Clear	2 Refresh
CA Inter SM Premier Batch - V.S								
By CA Amit alled Key: 570 1082								
/alidit -2023								
Regist								

• On home page, click on **products**, in which you will get list of content.

How to play Content (In App download)

ATACADEN	Y v2023.3.8.11		_ @ X
G CA Inter SM Premier Batch - V.S			
info Browse Live Meeting			
Search Content	Q Search	a´ Clear	2 Refresh
Home>>			
SM Day 1 Introduction			^
Size:915.38 MB Length:2:31:0			
i info			
SN ay 2 ch 1 SM Introduction			
Size:1 GB Length:2:34:40			
i _{info} 🕹 🛍			
K SM Day 3 ch 1 ends and ch 3 Planning and decision making			
Size:1.09 GB Length:2:33:43			
i _{info} 🕹 🛍			
SM Day 4 ch 3 VMGO			
Size:994.55 MB Length:2:28:26			
i _{info} 🛓 🏢			~
Load m	ore records		

- After click on product, you will get list of the content for the product.
- Click on **Download** button.(If Publisher has uploaded it on app)
- After clicking on Download button content will start downloading this process may take some time (Depends on internet speed).
- After completing download, you will get play button.
- You can cancel the download process in case you want to stop download.

How to play Content (In App download)

ATACAD	MY v2023.3.8.11		_ 8 ×
CA Inter SM Premier Batch - V.S			
Search Content	Q Search	ø∕ Clear	2 Refresh
Home>>			
SM Day 6 Part 2 Ch 4 Stability & Intensification Size:347.78 MB Length:1:7:6 info SM. Day 7 c. 4 Corporate strategy expansion retrenchment Size:754.66 MB Length:2:34:11 info & III			
SM Day 8 ch 5 BCG Matrix Cost Leader Differentiation Size:838.65 MB Length:2:43:29	nore records		~
1000	nore records		

- After completing download, you will get **Play** button.
- Click on play button and play the content.
- If want do delete content, then click on **Delete.**
- Click on info you can get information of product size, watch time, views open.

How to play content for VOD

Registered and unregistered subscriptions Search Product Q G Search Clear Clear Creas C		Shop	Activate Key	Home	Browse	My Account	Help			
O C A Inter SM Premier Batch - V.S By CA Ame Led Ky: 570 102 Validit up 2023	Registered and unregistered subscriptions									
By CA Amit sted Key: 5700 1092 Volidit - 2023	Search Product					Q Search		ø' Clear	2 Refresh	
	By CA Amit a.ed Key: 570 1092									

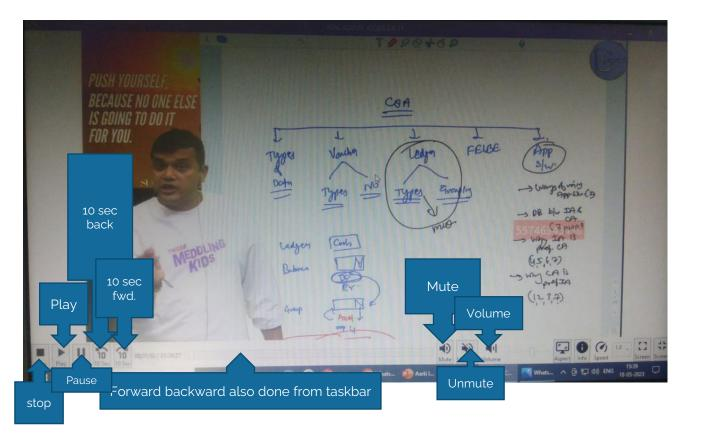
• On home page, click on **products**, in which you will get list of content.

How to play content for VOD

		/ v2023.3.8.11		- 8
Antargyan Demo Product				
Search Content_		Q. Search	Our	C. Betruck
Homess Main Content RioPlay Android user guide Size 13.44.08 Length 0.157	RioPlay Windows user guide Sax 473 MB Length 0.31			

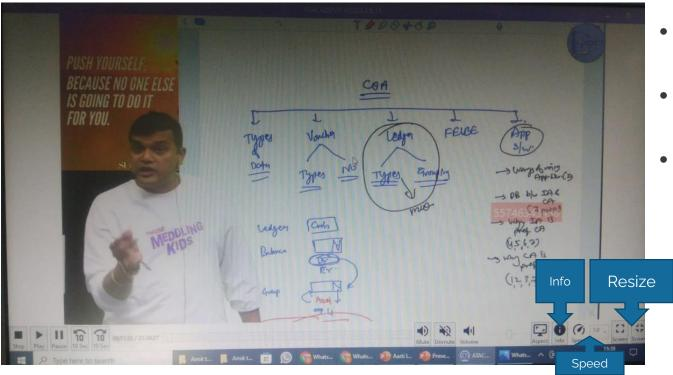
- You can play directly by clicking on the **VoD** button directly.
- The VoD video will start instantly but it require internet connection
- The VoD is available only if uploaded by publisher
- Click on **info** you can get information of product size, watch time, views open.

Video Playback



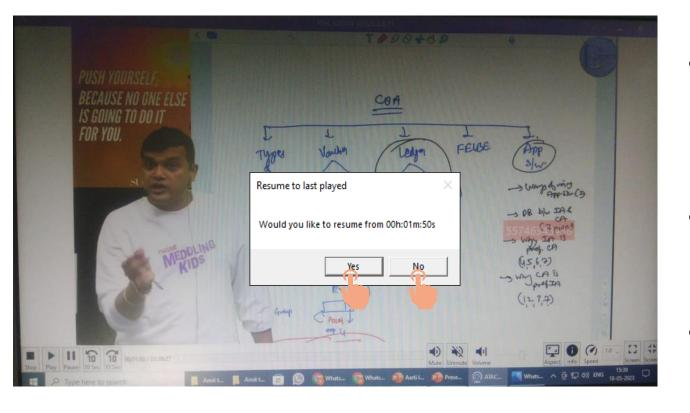
- **Pause**:- For pause the video.
- **Stop**:- To stop the video.
- **Play**:- To start play lecture after stop.
- **10 second back**:- lecture will go back 10 second.
- **10 second Forward**:-lecture will go Forward 10 second.
- **Taskbar:-**You can forward backward lecture from taskbar also.
- **Mute/ unmute** :- You can mute unmute video.
- **Volume**:- You can increase and decrease the volume.

Video Playback



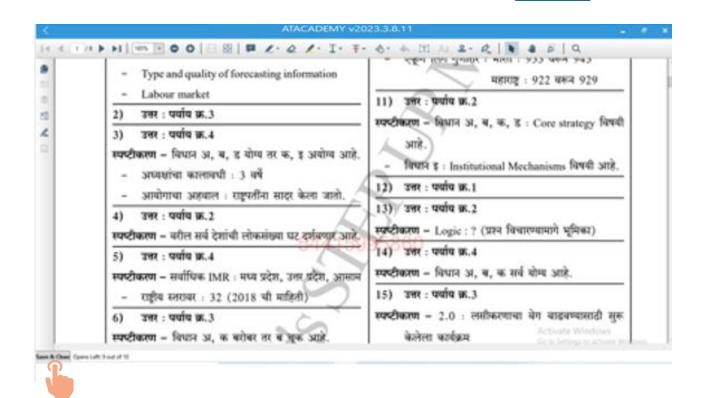
- Info:- You can check remaining views watch time.
- **Speed**:- You can change the playback speed.
- **Resize**:- You can change the size to full screen or actual after click on screen.

Video Playback



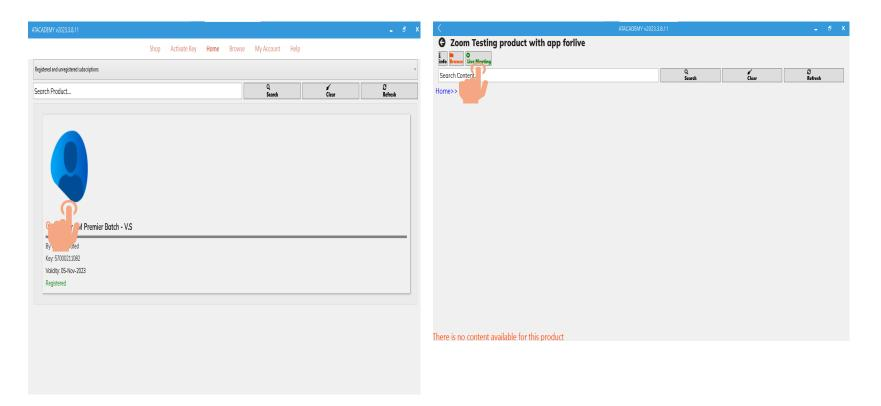
- If you want to resume lecture from starting or at the time of lecture end last time watch lecture.
- If you want to resume lecture from at the time of end last time lecture, click on Yes.
- If you not want to resume lecture from start, click on No button.

How to View pdf files



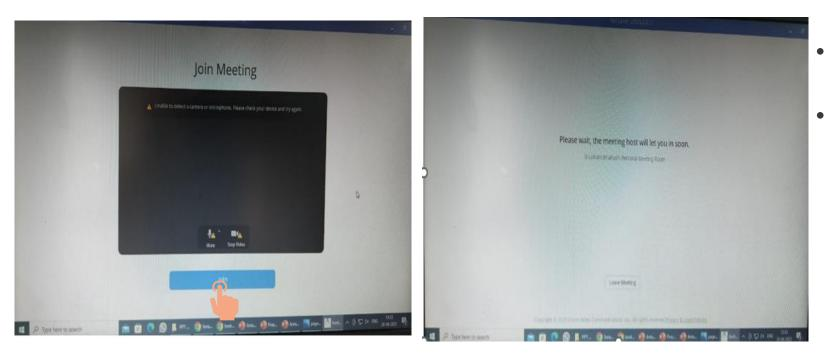
- The image show pdf views.
- You can annotate on pdf file; you can highlight and save all annotation on pdf.
- Click on **save** button.
- Close this window to close pdf file

How to join live classes via Live meeting.




- On home page, click on **products**
- The **Live Meeting** button is available, when the product is for live streaming.
- You watch the live lecture click on Live Meeting when stream should be started.

How to join live classes via Live meeting




- After click on **Live meeting** you will get join button
- Join:- For starting live class you will see the message please wait, the meeting host will let you in soon.

How to Play or Join live class via Live meeting

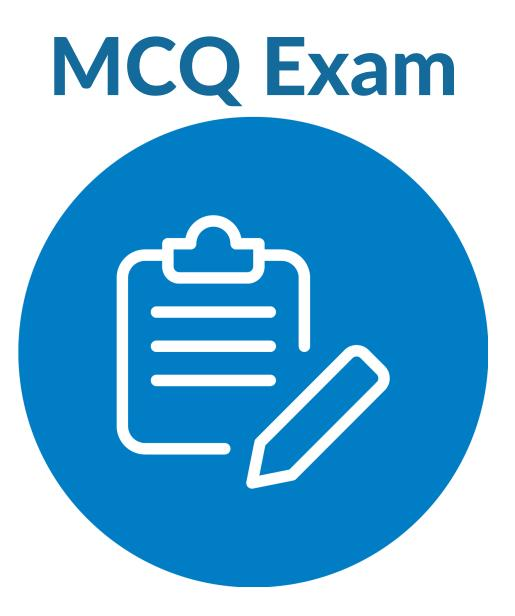


- Click on join audio by computer
- you able to play live class

How to Chat in live class Via Live meeting



- Click on Chat button to chat after chat is connected from Publisher.
- You can type here



Atapadeiny.co.in

How to open MCQ Exam

ATACADEMY v2023.3.8.11								-	Ð	×
	Shop	Activate Key	Home	Browse	My Account	Help				
Registered and unregistered subscriptions										~
Search Product					Q Search		a' Clear	2 Refresh		
Coom Testing product with app forlive By CA with Toted Key: 5.10 2016622 Volime 25-Jun-2023 Reference	2									

• On home page, click on **products**, in which you will get list of content.

How to open MCQ Exam



- You will get exam content list after click on product.
- Click on exam to Start

How to open MCQ Exam

cq Exam			-				
	MCQ Exam Product [Online Exam - Multiple Choice Questions]						
	Exam Code: 6371736	Student Name: Shubham					
	Total Duration: 00:10:00 [Mins.] / Remaining: 00:10:00 [Mins.]	Total Marks: 10					
	Start Date: 14-Jul-2021	End Date: 01-Sep-2022					
	Exam Navigation: Free Navigation	Question Navigation: Free Navigation					
	Exam Instructions: All The Best. !!!!						
		Start					
		- 🕐					

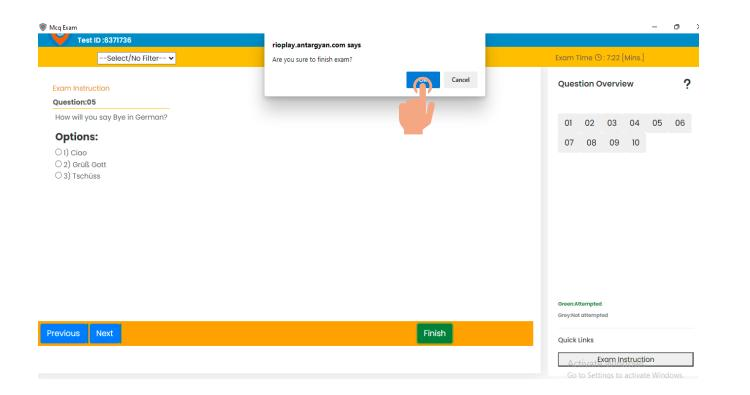
- After click on exam then all exam information is display with exam Instructions, Total Marks and Exam Duration.
- Click on **Start** button then you will get Exam Questions

How to open MCQ Exam

Select/No Filter	Exten Time (3: 952 [Mins.]	
Exam instruction Question:01	Question Overview	?
How will you say mello in German? Options: 10 Hoto 20 Hello 20 Hello 40 Hoto	01 02 03 04 05 0	06
	Press-Managered Response amonghand Conferences on activator Windows Context Section on activator Windows Formation activator	-

- After click on Start button, Exam questions are showing like this
- Click on any option after that click on **Next** button for next question
- You can navigate the questions with the help of **previous** and **Next** Button
- When all questions are attempted then click on **Finish** button

How to open MCQ Exam



After click on **Finish** button one dialogue box come are you sure want to finish exam click on **OK** button

How to View MCQ Exam Report

o x

_

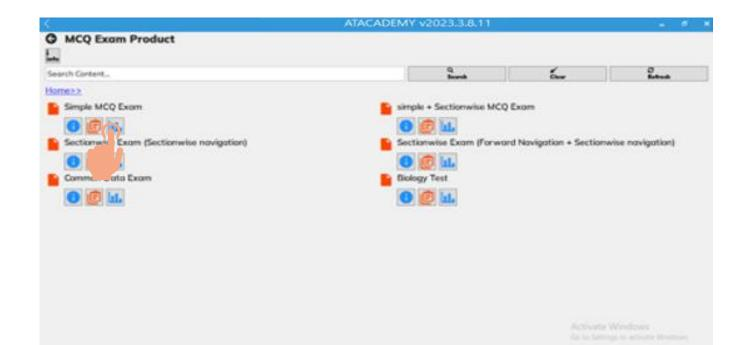
👳 Mcq Exam

You have completed your exam, please close this window to view your report

After click on Finish, you will get the msg to close windows for view report.

Activate Windows

How to View MCQ Exam Report



• After windows close you will get content list click on **REPORT** button.

How to View MCQ Exam Report



- Click on **Report** button to see the detail report of exam
- All, Right and Wrong questions are display in the report

Frequently Ask Question's



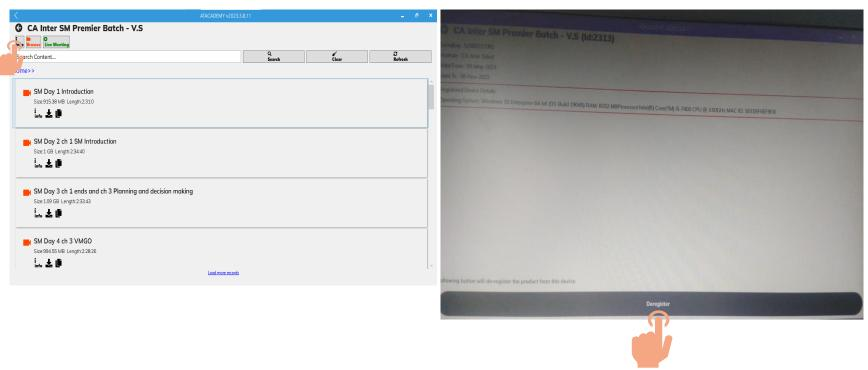
Q. Do I need to logout from first Device if I have to Login to new device?

- No, it's not mandatory in CA CS Amit Tated app to logout from previous device to login to new device.
- You can Login to Any Device but your products are registered to specific device so if you wish to view product on any new device you need to deregister from the previous registered device
- Check How to Register product on new Device click on register button.

Q. Can I use one product on multiple devices?

- You can use one product only on one device at one point of time.
- If you have product registered on one device, then same product cannot be used on Another device.
- You shall deregister the product from first device and then Register on new device to use it on another device
- In some cases there are limited number of switches allowed or not allowed at times, so please check your serial key for that.

Q. How to switch device?



- If you want to switch the device, click on the **info** button
- You will see the product information and Deregister Button
- Click on Deregister
 Button to deregister the
 product
- Go the new device and click on **Register** button
- Make sure that the product has switching allowed

Q. Do I require active internet connection to play content?

- No need internet connection for every time.
- Internet connection is required for the setup and download.
- Internet connection is required only for the process of Downloading Application/lectures, Registration, Login and Activation, in some cases Once in few days to synchronize data.
- Once the setup and downloading process id completed the no need for internet connection.
- You can watch play the content Offline.

Q. How to check windows version?

• Go to my pc right click go to properties and check the configuration.

1.Select the Start button > Settings > System > About .

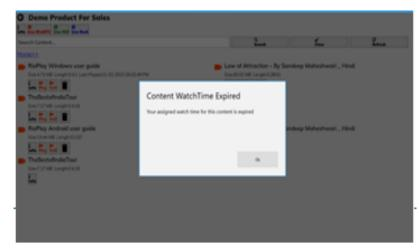
2.Open About settings. Under Device specifications > System type, see if you're running a 32-bit or 64-bit version of Windows.

OR

3.Under Windows specifications, check which edition and version of Windows your device is running.

Q. How to check remaining watch time and opens for content?

- If you want check about your watch time, The information is available in Info.
- It will show you total duration mean nothing but watch time.
- Its also showing also every time of play lecture.



Q. How to refresh subscription?

In the Subscription page refresh button is available

			Q Search	a' Clear	C Refresh
CA Inter SM Premier Batch - V.S By CA Amit Tated	 	 		 	
Key: 57000211082					
Validity: 05-Nov-2023					
Registered					

Q. My subscription list is not updated ?

• If subscription list not update in subscription page, then click on refresh button

	Shop	Activate Key	Home	Browse	My Account	Help		
ered and unregistered subscriptions								
ch Product					Q Search		ø∕ Clear	C Refresh
• CA Inter SM Premier Batch	- V.S							
By CA Amit Tated								
Key: 57000211082								
Validity: 05-Nov-2023								
Registered								

Q. My live classes are buffering?

- If buffering is happening at the time of live, it is due to internet issue.
- Can change resolution at the time of live streaming, if buffering is happen.

Q. How to download google drive lecture in windows?

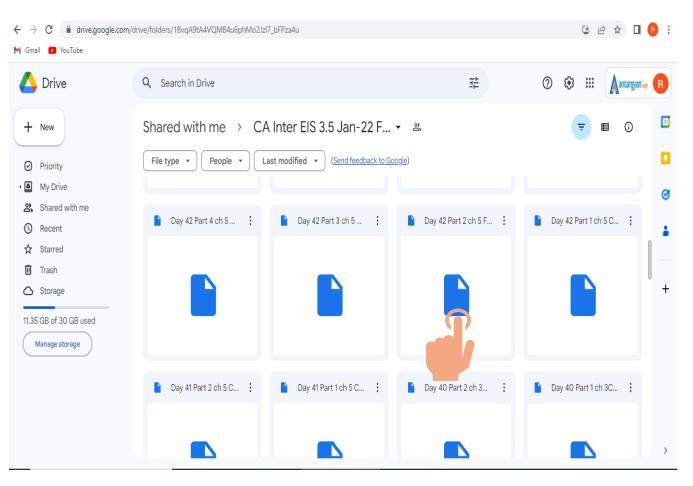
Shubham Bhattad <sbhattad@antargyan.com> to me ╺ Hello sir</sbhattad@antargyan.com>
Download lecture from the google drive link link is given below
https://drive.google.com/folderview?id=1gxOZvXoqTsMtUl5kFO9BEHJerYm6V0WX
ANTARGYAN CLOUDWORKS LLP Asamant, 1st Floor,
CTS.NO. 933/1A, Model Colony,
Canal Road, Behind Ambassador Hotel, Beside Anand Bunglow, Shivaji Nagar, Pune - 411016.
In case of Pen Drive issues/ Videos Lectures issues:

atacademy.co.in

• Click on Download link to go to google drive

Q. How to download google drive lecture in windows?

- Now the lecture file open in the drive.
- Click on the lecture



Q. How to download google drive lecture in windows?

←

C

drive.google.com/drive/folders/18vgA9tA4VQMB4u6phMo2JzI7 bFPza4u

Click on Download.

🌱 Gmail 🛛 YouTube		
← ► ► Day 42 Part 2 ch 5 Fea	atures stages of CBS_mp4_c43361_v1.riox Open with 👻	0 © = 6 ± 6
	Day 42 Part 4 ch 5 : No preview available	Day 42 Part 1 ch 5 C
 Trash Storage 11.35 GB of 30 GB used Manage storage 		
		Day 40 Part 1 ch 3C

🕑 😥 🕁 🔲 🖪 🗄

Like what we say? Lets Talk.

If You have any queries you can connect us by

Chat: <u>www.rioplay.in</u> / (Timing):- Monday to Friday :- 9 am to 7 pm

Saturday & Sunday:- 9 am to 6 pm

Email: <u>support@rioplay.in</u> / info@atacademy.co.in

Give a Misscall-9404994040/8983789829

Website: www.atacademy.co.in

Contact us : 9820568915 / 9757262866

India

Head Office

Vertex Vikas, B - Wing, 5th Floor, Above Sarangi Hotel, Near Andheri Station, Andheri East, Mumbai- 400069 Mobile: 9820568915 / 9757262866 Email: atacademyforca@gmail.com

